

Webinar #661

Xmind: Mind Map & Brainstorm

Mind-Mapping Techniques

Dr. Meenakshi Rathi

Assistant Professor, Commerce, Govt. Adarsh College Harda Department of Higher Education, Madhya Pradesh

st of the s, Sir Charles cligent Patwin

survives,

It is the one that is most adaptable to change"

Session is all about



Concept of Mind- Mapping - For better engagement and effective delivery of content.

Online Mindmap Creation Tools (Ideal Teaching learning Tool for making Complex subjects easy)

Hands on Session (Mind-mapping) X Mind

Pedagogical Transformation

Online learning is catalyzing a pedagogical shift in how we teach and learn. There is a shift away from top-down lecturing and passive students to a more interactive, collaborative approach in which students and instructor co-create the learning process.

The Instructor's role is changing from the

"Sage on the Stage"..... to the"Guide by the Side."





Problems faced....

Creation of Impact

Creation of Interest Lack of Recall due to less attention span

Poor Photographic Memory

What is Mind Mapping????

Mind Map



A mind map is a graphical way to represent ideas and concepts. It is a visual thinking tool that helps structuring information, helping you to better analyze, comprehend, synthesize, recall and generate new. They are powerful graphic technique you can use to translate what is there in your mind into a visual picture.

Mind-mapping for Students



•Mind mapping is a study technique in which information from a variety of sources is converted into a diagrammatic representation of the important key words associated with a study topic.

•Mind Maps are a unique thinking tool that will bring out students natural genius and enable them to shine in every subject.

Characteristics of Mind- Map (MM)



MM are Radiant in nature.

Central theme with topics and sub-topics



1

2

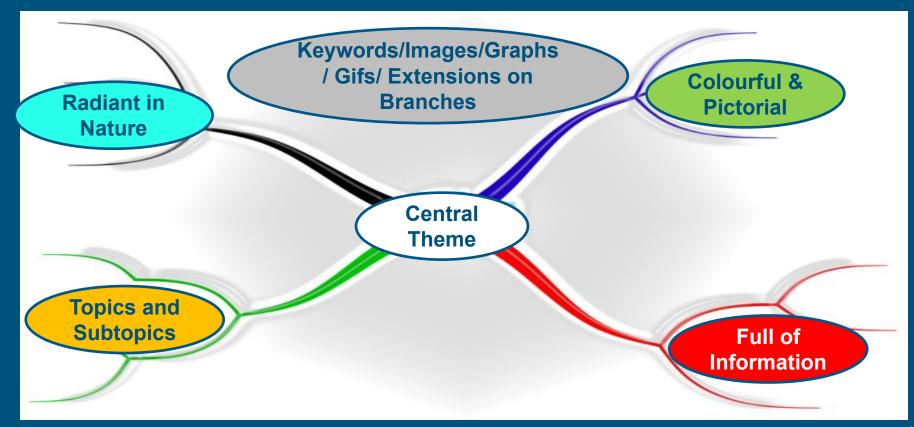
4

5

Shows a lot of Information

Informative branches comprises of keywords and image

All about Mind-map.....



Characteristics of Mind- Map (MM)



MM are Radiant in nature.

Central theme with topics and sub-topics



1

2

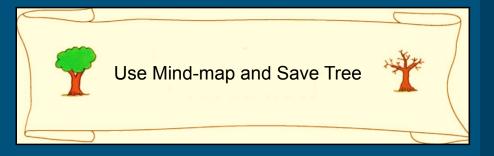
4

5

Shows a lot of Information

Informative branches comprises of keywords and image

Who Has Coined the term Mind Maps !!!!!



Sir Tony Buzan



The phrase 'mind mapping' was coined and popularized by British psychology author/educationist Tony Buzan.

Buzan expounded the theory that the human brain works on imaging. For instance, when he mentioned the word 'mango' to his audience, all of them said it was the picture (of a mango) that first came to their minds. Buzan's thesis is that the brain works through radiant associations, colours, and multiple sensory linking.

Utility of Mind Mapping for Students

Boosts the memory of students

Benefit students achievement levels

Make it easy to brainstorm

Help students increase reading comprehension

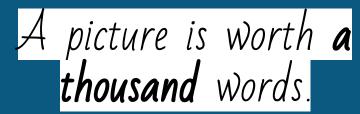
Allow students examine relationships

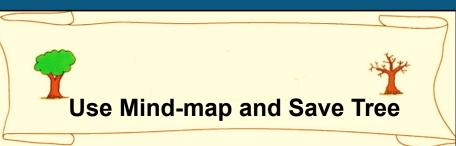
Make it easy for students to classify ideas and communicate

Guide students in demonstrating their thinking process and organize them better.

Language barriers (words, grammar) are removed, so that learners can focus on the connections between information.

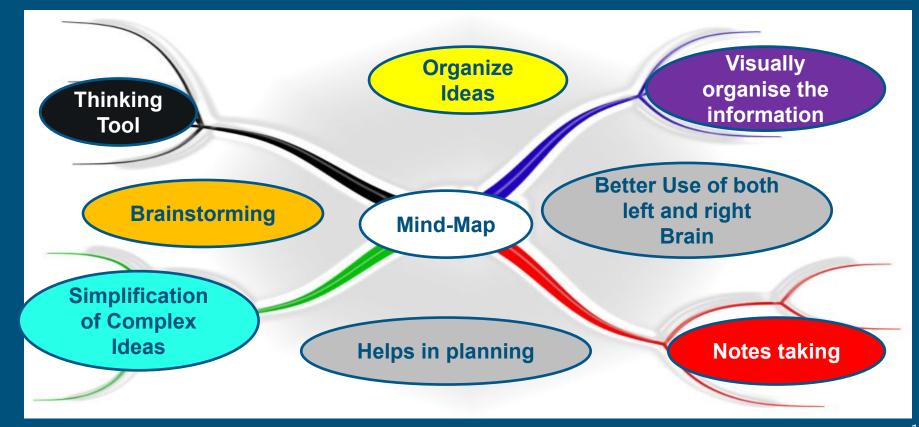
Why Should we use it ????



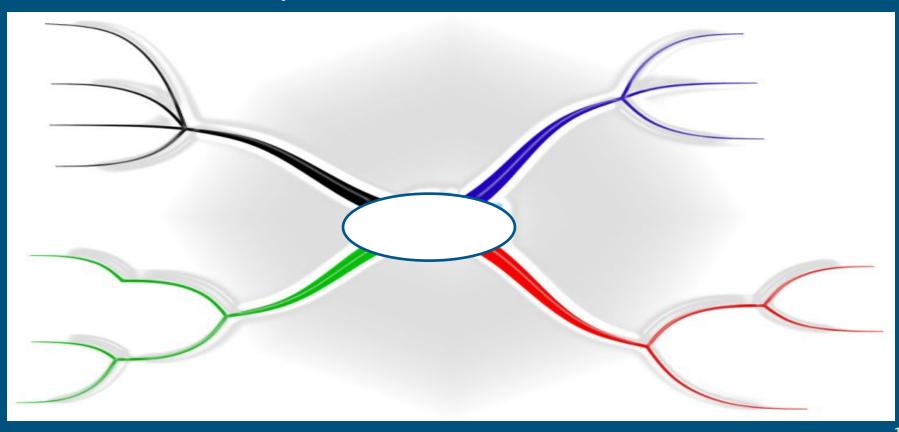


- Mind-maps index the data systematically into your mind.
- Unlock the potential of your brain.
- Brain functions faster as it utilises both left and right brain.
- Simplify the complex topic into simpler.
- Better Understanding and learning with Fun.

Usage of Mind-map.....



Blank Mind-map.....

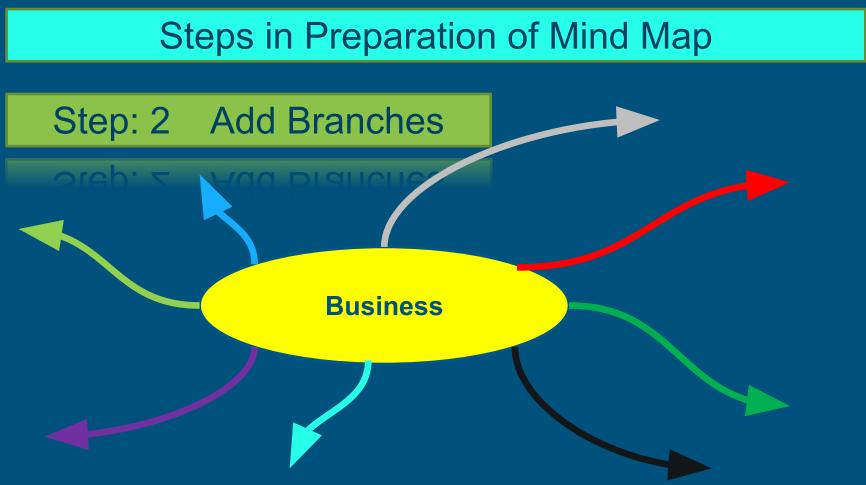


Steps in Preparation of Mind Map

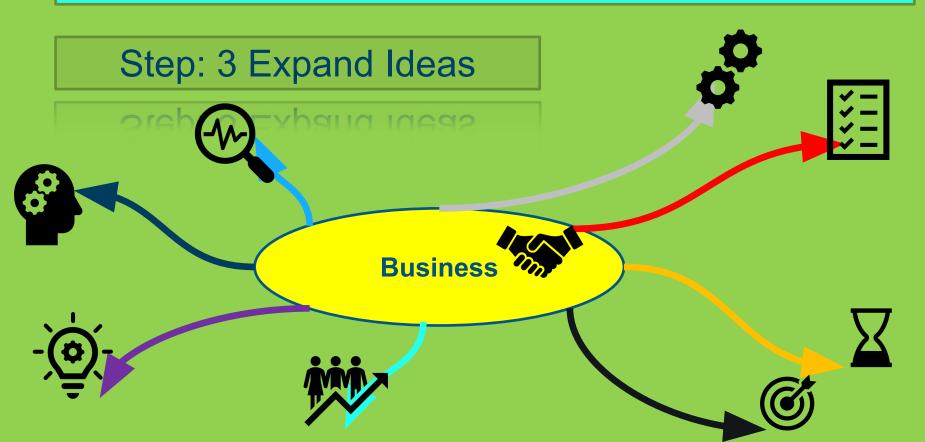
Step: 1 Draw Central Idea / केंद्रीय विषय

Step. I Draw Central Idea / 99614 1944





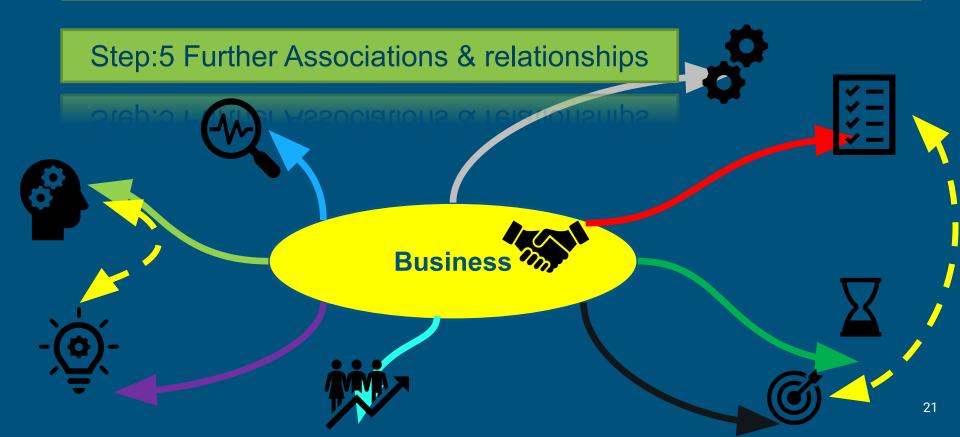
Steps in Preparation of Mind Map

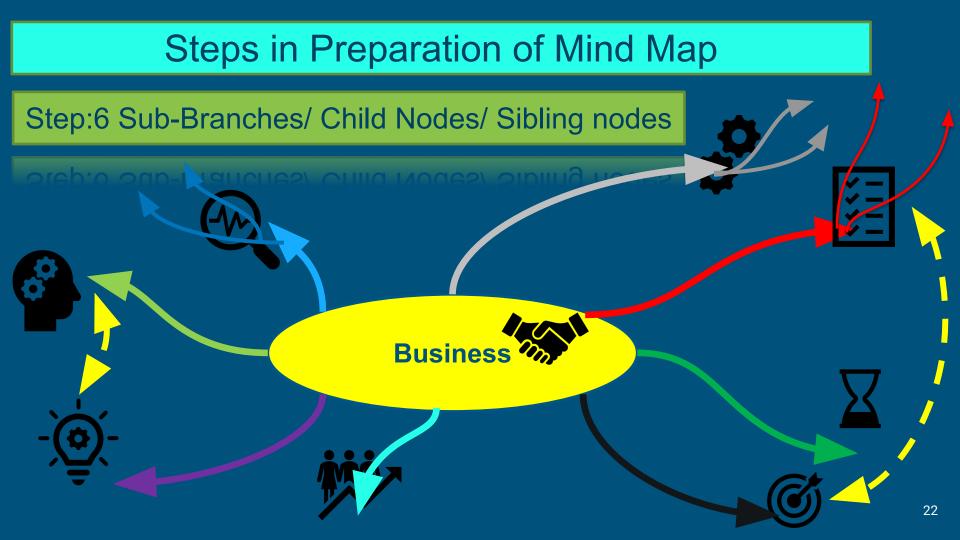


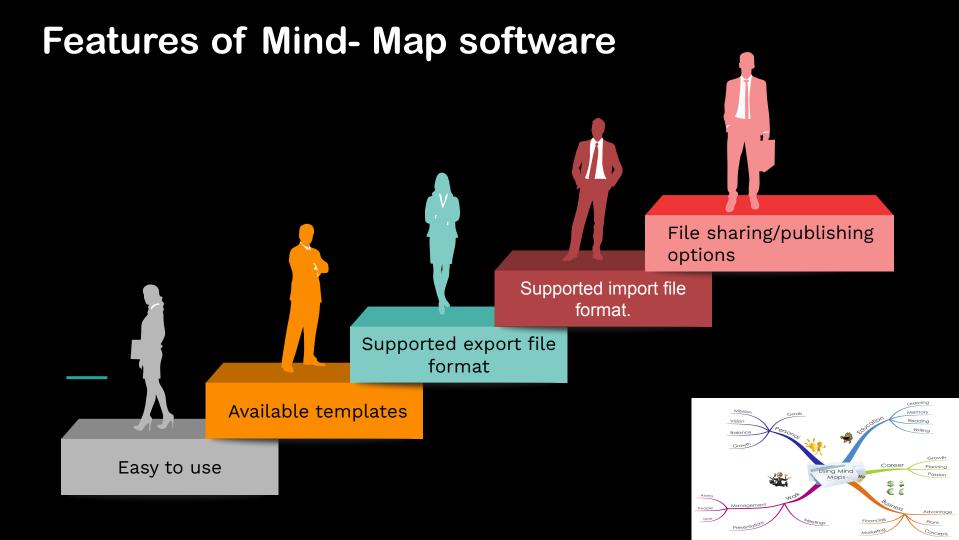
Steps in Preparation of Mind Map Step:4 Use of Symbols/ keywords Business

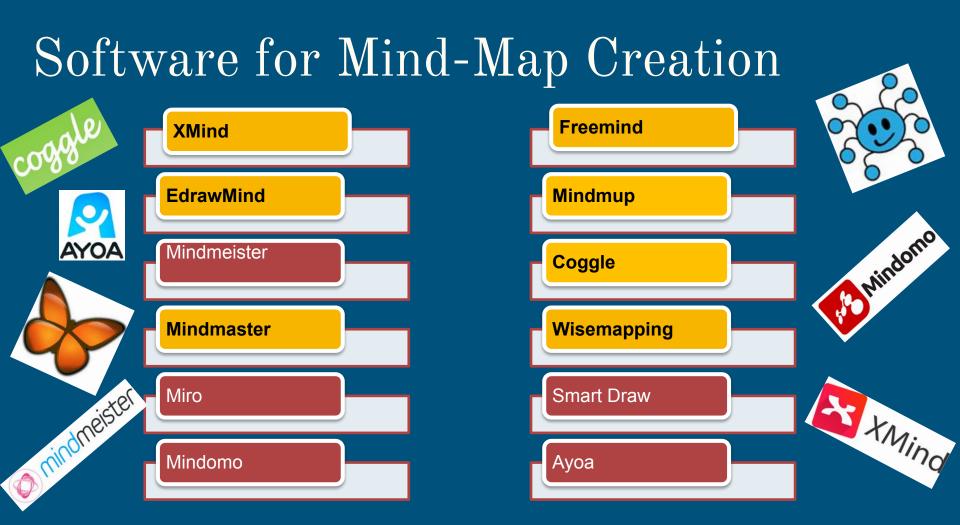
20

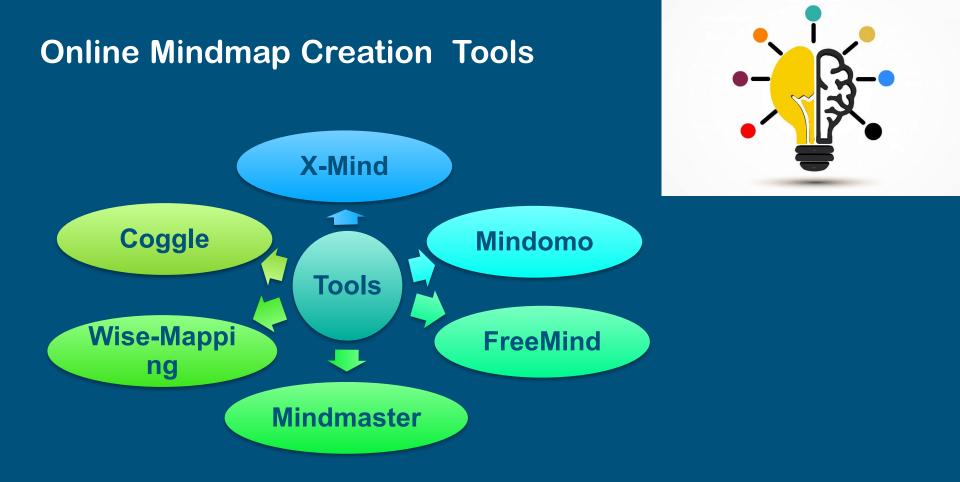
Steps in Preparation of Mind Map



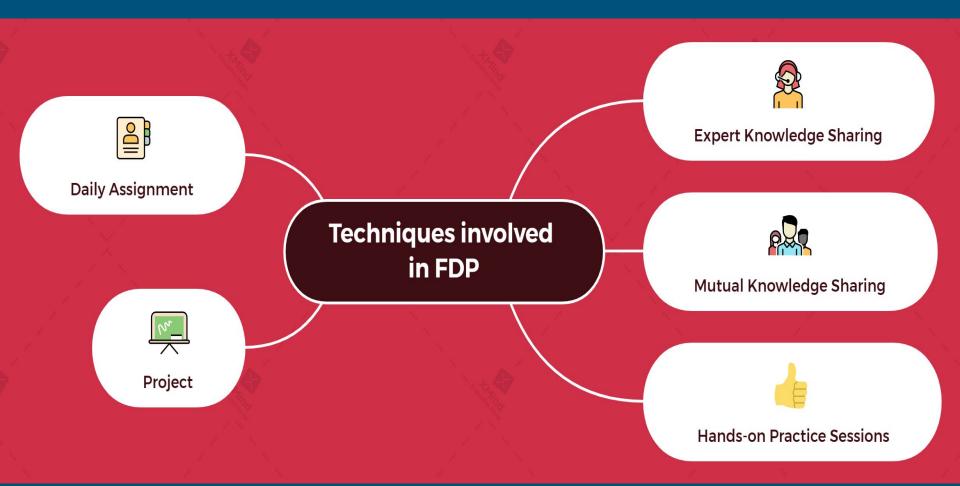


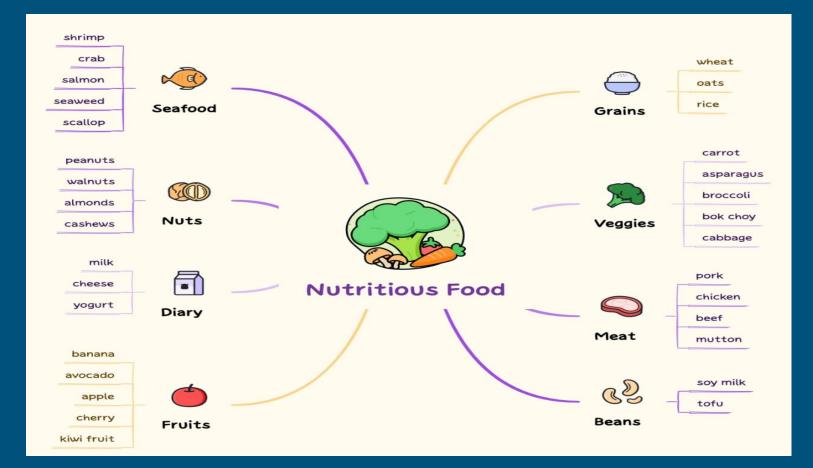


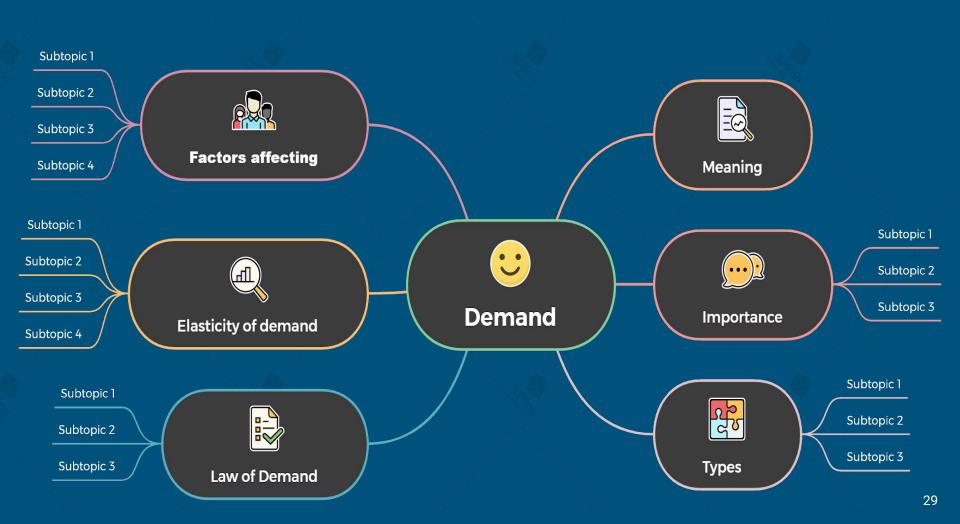


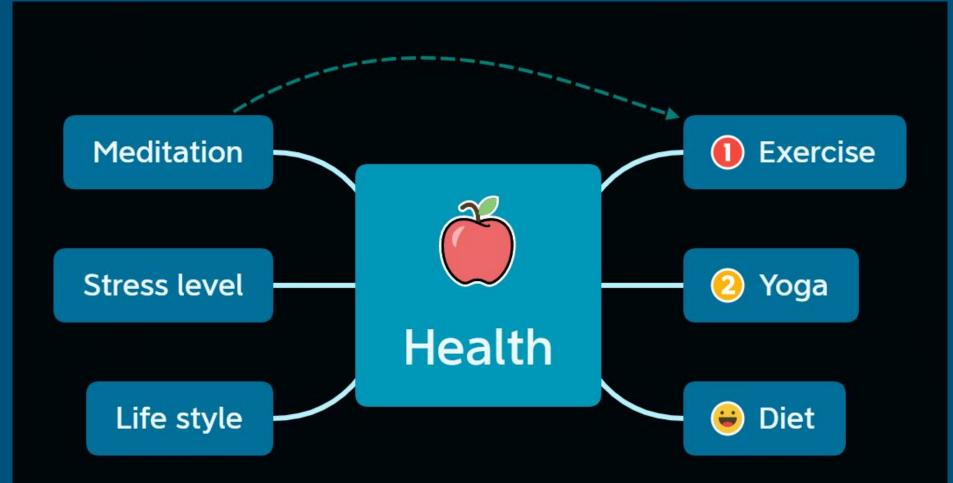












Hindi Mind-Maps

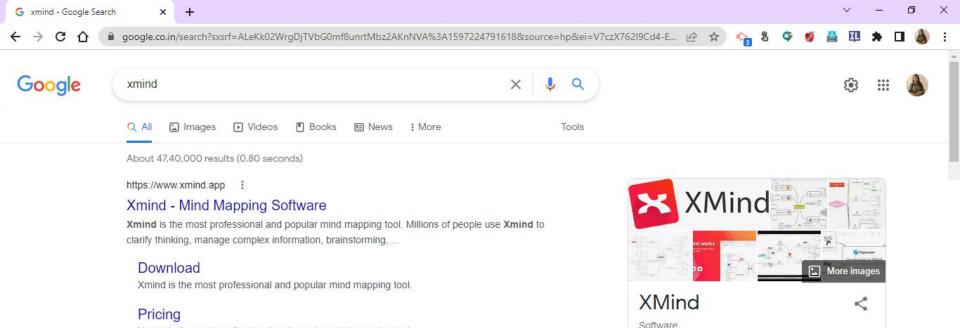






Hands-on practice session-Mind-Mapping





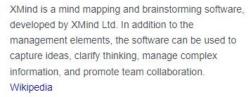
Xmind is the most professional and popular mind mapping tool.

Sign In - Xmind - Mind ... Xmind is the most professional and popular mind mapping tool.

Features Xmind is the most professional and popular mind mapping tool.

More results from xmind.app »

People also ask 3



30-08-2022

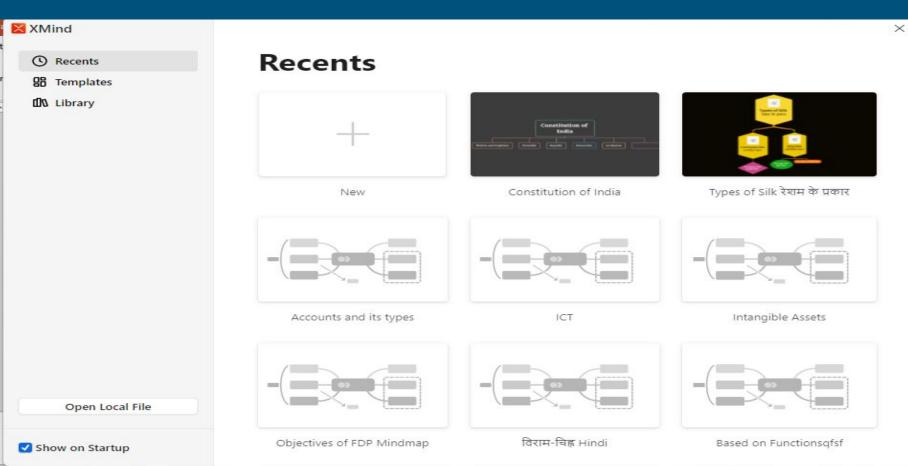
License: Commercial license

Developer(s): XMind Ltd

Platform: Java SE



Recent: includes your recently created Mind-maps



Templates includes already created designs

XMind

\odot	Recents
---------	---------

88 1	Tomp	atos
00	remp	ates

DA Library

Templates

Note and List



Learning and Think

CI	ASS SCHED	ULE		
			62:00 PM	¥
MON	witting.	Hate	**	Commentation - Commentation
TUE	Stear	10 AH	© Hani	Course Syllabus
WED	writing .	met.	Scenes	Sandara Marris A

Class Schedule

Course Syllabus

Dissertation

Open Local File

 \times

Library consist of

XMind

- C Recents
- Here Templates
- DA Library

Library



The Solar System

Annes (Constant)	

Hey Jude Lyrics on Mind Map



Product Development Timeline



Types of Exercise



note taking 1



5 Steps to Craft a Great Villain w...



Body Systems

Open Local File

Show on Startup

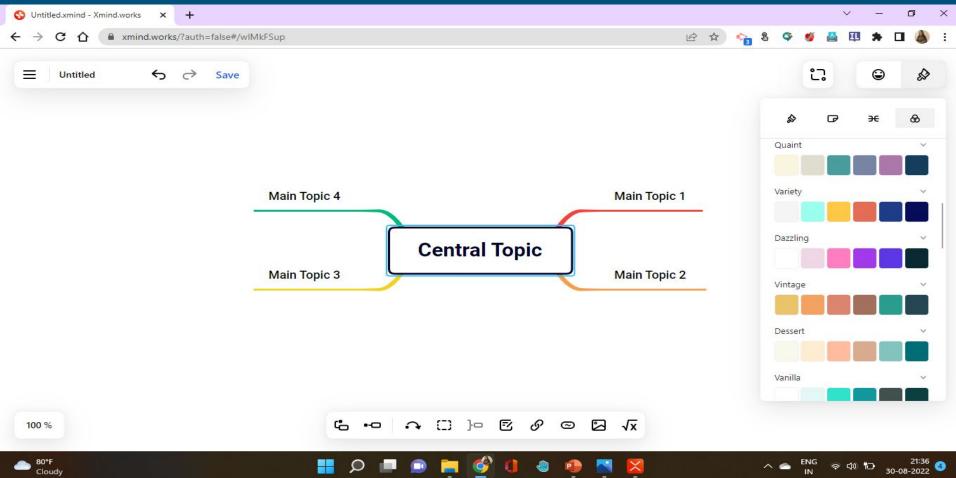
141



My Wish List

 \times

xmind.works



Summary

Creation of colourful Mind-map, colourful theme,

Adding relationships, shapes, hand drawn style, summary, boundary, notes, labels, audio notes, maths equations

Multiple layouts, Tree table, fishbone, logic chart, org chart, timeline

Insert Stickers, illustrations, marker, labels, icons

Share, export, import, map shot etc

